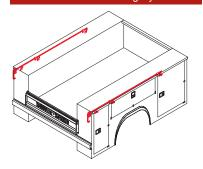
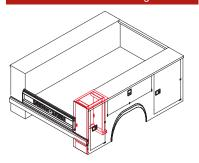




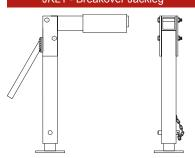
MLS - Master Locking System



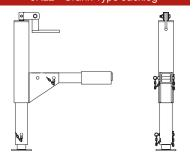
CRK - Crane Reinforcing Kit *



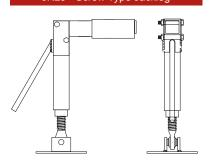
JKL1 - Breakover Jackleg



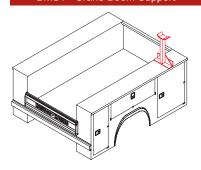
JKL2 - Crank Type Jackleg



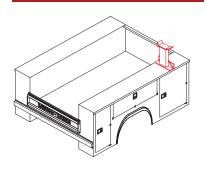
JKL3 - Screw Type Jackleg



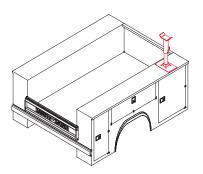
BMS1 - Crane Boom Support



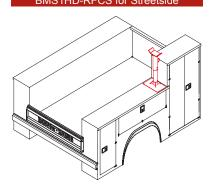
BMS1HD - Heavy Duty Crane Boom Support



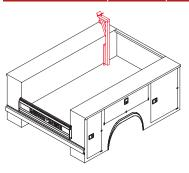
BMS1HD-ADJ - Heavy Duty Adjustable Crane Boom Support



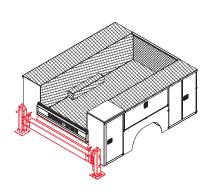
Crane Boom Support
BMS1HD-RFCC for Curbside
BMS1HD-RFCS for Streetside



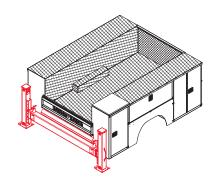
Crane Boom Support BMS2 for 14 1/2 " Compartment Depth BMS3 for 20" Compartment Depth



Outrigger - Manual Out, Manual Down

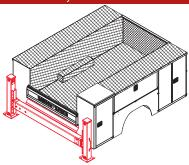


Outrigger - Manual Out, Hydraulic Down

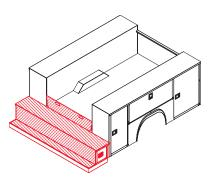




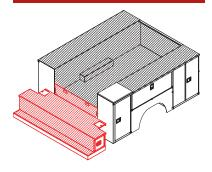
Outrigger - Hydraulic Out, Hydraulic Down



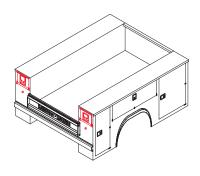
Tailshelves - Compartment - Plain



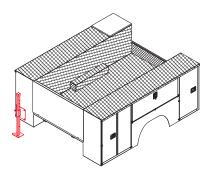
Tailshelves - Outrigger Compartment Plain



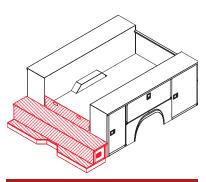
Rear Access Door - Horizontal



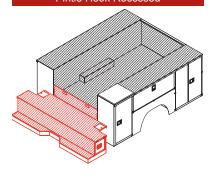
Outrigger - Front



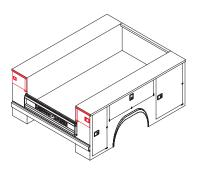
Tailshelves - Compartment Pintle Hook Recessed



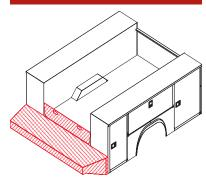
Tailshelves - Outrigger Compartment Pintle Hook Recessed



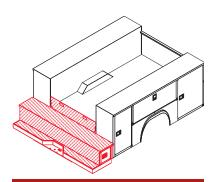
Rear Access Door - Vertical



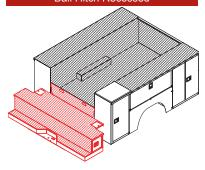
Tailshelves - Plain



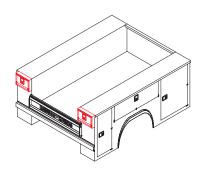
Tailshelves - Compartment Ball Hitch Recessed



Tailshelves - Outrigger Compartment Ball Hitch Recessed

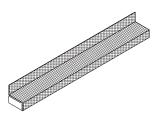


Rear Access Door - Extended

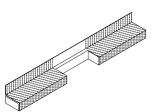




Bumpers - Plain Treadplate



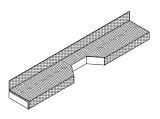
Bumpers - Pintle Hook Recessed Treadplate



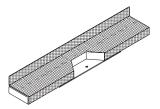
Bumpers - Ball Hitch Recessed Treadplate



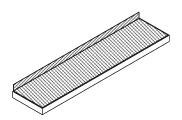
Bumpers - 12" Pintle Hook Recessed Treadplate



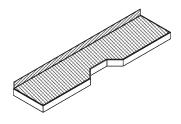
Bumpers - 12" Ball Hitch Recessed Treadplate



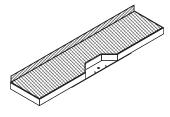
Bumpers - Workbench Plain Treadplate



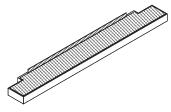
Bumpers - Workbench Pintle Hook Recessed Treadplate



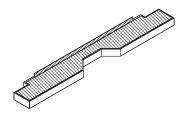
Bumpers - Workbench - Ball Hitch Recessed Treadplate



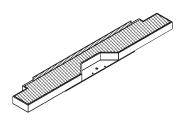
Bumpers - Outrigger Plain Treadplate



Bumpers - Outrigger Pintle Hook Recessed Treadplate



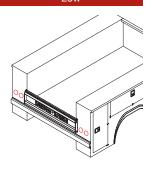
Bumpers - Outrigger Ball Hitch Recessed Treadplate



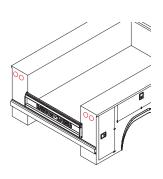
Litemount - Shown High (can also be mounted low or vertical)



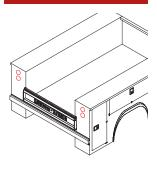
LHL - Light Hole Location -



LHH - Light Hole Location High

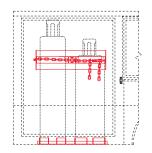


LHV - Light Hole Location -Vertical

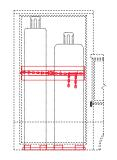




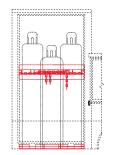
GBH1 - Gas Bottle Holder



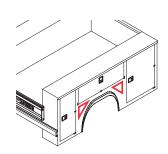
GBH2 - Gas Bottle Holder



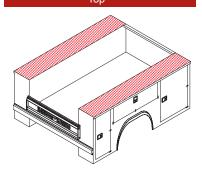
GBH3 - Gas Bottle Holder



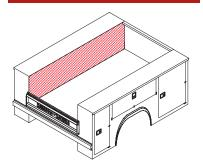
WCH - Wheel Chock Holder *



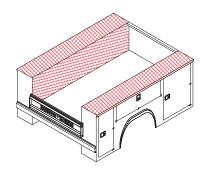
LCT - Liner, Treadplate Compartment Top *



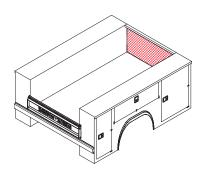
LCW - Liner, Treadplate Compartment Wall *



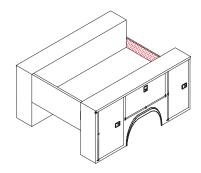
LTW - Liner, Treadplate Top & Wall *



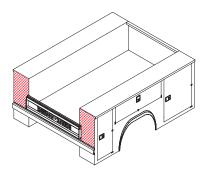
LFP - Liner, Treadplate Front Panel *



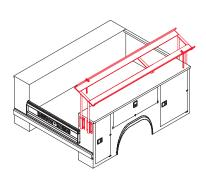
LTGSL - Liner, Treadplate Slam Tailgate *



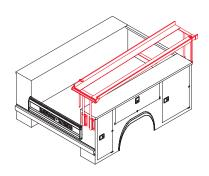
LCR - Liner, Treadplate Compartment Rear *



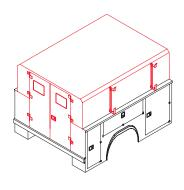
LRA - Ladder Rack (Side Angle Type)



LRF - Ladder Rack (Side Mounted, Flat Type)

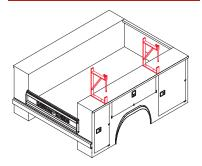


LRK2 - Ladder Rack (Side Mounted for Canopy)

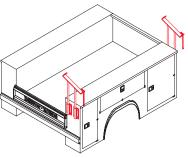




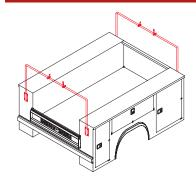
LRK4 - Ladder Rack (Side Mounted for Compartment Top)



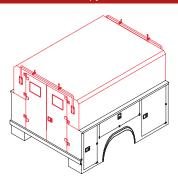
LRK5 - Ladder Rack (Side Mounted Angle Type)



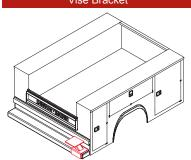
LRO - Ladder Rack (Overhead Style)



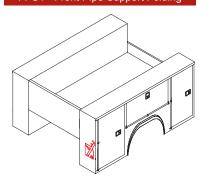
LRO-C Canopy Ladder Rack



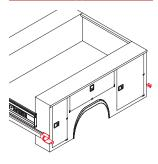
BVRACK1 - Bumper Mounted Vise Bracket



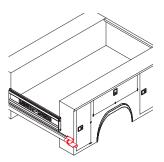
FPS1 - Front Pipe Support Folding



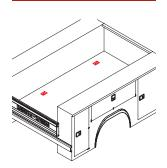
PVB1 - Pipe Vise Bracket Removable with Front Support



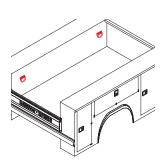
VBR1 - Pipe Vise Bracket Removable w/o Front Support



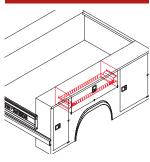
RNG1 - Tie Down Ring Recess Mount



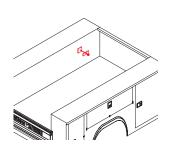
RNG2 - Tie Down Ring Surface Mount



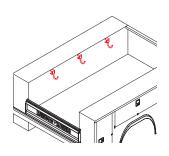
Slide-Out Shelf



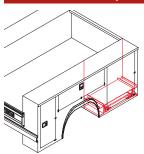
STB - Spare Tire Bracket



4" Swivel Hook

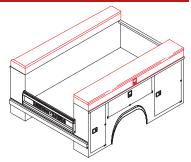


TBT - Toolbox Tray

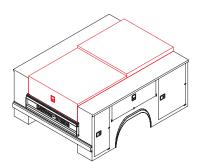




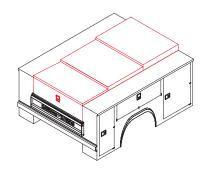
Topper Compartment Boxes For 14 1/2" & 20" Compartment Depth



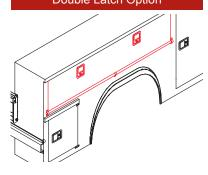
Telescoping Top - 2 Section *



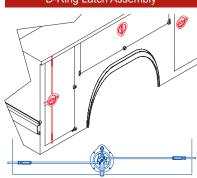
Telescoping Top - 3 Section *



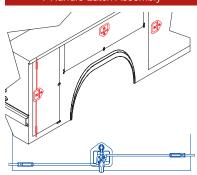
Horizontal Compartment Door Double Latch Option



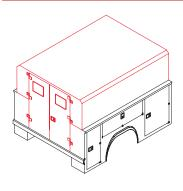
D-Ring Latch Assembly



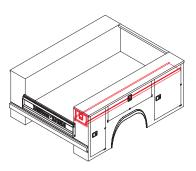
T-Handle Latch Assembly



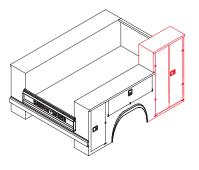
Canopies *



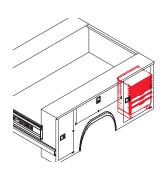
HSS - Hotstick Shelf '



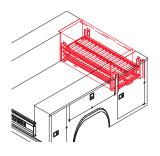
RFC - Raised Front Compartment *



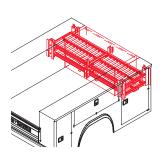
DS - Drawer System



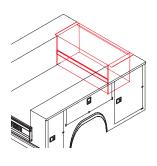
TDS - Transverse Drawer System Long Drawer



TDS - Transverse Drawer System Back-to-Back



Through Compartment *



Other RKI Quality Products

- > Aluminum Treadplate and Steel Truck Boxes for Pickup Trucks and Flatbeds
- > Custom Service Bodies
- > Custom Truck Boxes
- > Line Bodies
- > Truck Mount Cranes
- > Versatile Storage Systems
- > Winches and Speed Reducers
- > Window Grilles



IN ORDER TO PROVIDE YOU WITH THE MOST INNOVATIVE AND PROGRESSIVE EQUIPMENT, ALL PRICES, SPECIFICATIONS, AND DESIGNS ARE SUBJECT TO CHANGE WITHOUT NOTICE.

08/21